





2017074 GE Pulsit Electronics
BS 10

Box 1

					1.	2.	3.	4.	5.	6.
TSA081139				1. SHETTY Krish		3-4	2-5	0-7	6-1	1-6
TSA071225				2. GARCEZ VIDULICH Noah	4-3		4-3	4-3	7-0	0-7
TSA071116				3. OPPENBERG Noah	5-2	3-4		3-4	7-0	3-4
TSA072546				4. BAJWA Arjun	7-0	3-4	4-3		7-0	3-4
TSA071345	KLTC	GC		5. GHOR Zaydaan	1-6	0-7	0-7	0-7		1-6
TSA081045	MID	GN		6. SUMMERS Jayden	6-1	7-0	4-3	4-3	6-1	

Standings	Points	Wins	Losses	Sets	Games
1. Jayden SUMMERS	10	5	0	5 - 0 (100%)	27 - 8 (77.14%)
2. Noah GARCEZ VIDULICH	8	4	1	4 - 1 (80%)	19 - 16 (54.29%)
3. Arjun BAJWA	6	3	2	3 - 2 (60%)	24 - 11 (68.57%)
4. Noah OPPENBERG	4	2	3	2 - 3 (40%)	21 - 14 (60%)
5. Krish SHETTY	2	1	4	1 - 4 (20%)	12 - 23 (34.29%)
6. Zaydaan GHOR	0	0	5	0 - 5 (0%)	2 - 33 (5.71%)

Box 2

					1.	2.	3.	4.	5.	6.
TSA071167	MOD	GE		1. VAN ECK Arron		4-3	6-1	5-2	1-6	7-0
TSA081056	Cepha	FS		2. DU TOIT Ludwig	3-4		7-0	6-1	1-6	7-0
TSA071127	SAN	GC		3. PRINSLOO Kyle	1-6	0-7		1-6	0-7	5-2
TSA081138				4. VINTCENT Alexander	2-5	1-6	6-1		2-5	7-0
TSA071048	GT	GC		5. RAICHETTI Pranav	6-1	6-1	7-0	5-2		7-0
TSA101005				6. DA FONSECA Joshwa	0-7	0-7	2-5	0-7	0-7	

Standings	Points	Wins	Losses	Sets	Games
1. Pranav RAICHETTI	10	5	0	5 - 0 (100%)	31 - 4 (88.57%)
2. Arron VAN ECK	8	4	1	4 - 1 (80%)	23 - 12 (65.71%)
3. Ludwig DU TOIT	6	3	2	3 - 2 (60%)	24 - 11 (68.57%)
4. Alexander VINTCENT	4	2	3	2 - 3 (40%)	18 - 17 (51.43%)
5. Kyle PRINSLOO	2	1	4	1 - 4 (20%)	7 - 28 (20%)
6. Joshwa DA FONSECA	0	0	5	0 - 5 (0%)	2 - 33 (5.71%)

1/2 Playoff

Jayden SUMMERS

	Pranav RAICHETTI
Pranav RAICHETTI	6-1

3/4 Playoff

Noah GARCEZ VIDULICH	Arron VAN ECK
Arron VAN ECK	6-1

5/6 Playoff

Arjun BAJWA	Arjun BAJWA
Ludwig DU TOIT	6-1

7/8 Playoff

Noah OPPENBERG	Alexander VINTCENT
Alexander VINTCENT	4-3

9/10 Playoff

BYE	Krish SHETTY
E1	
BYE	

11/12 Playoff

BYE	Zaydaan GHOOR
F1	
BYE	